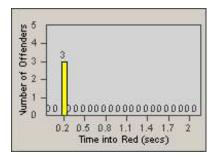
Redflex Redlight Offender Statistics



LANE 1



11

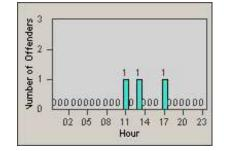
00000

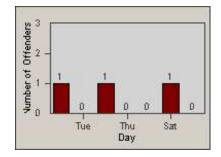
0.2 0.5 0.8 1.1 1.4 1.7

Time into Red (secs)

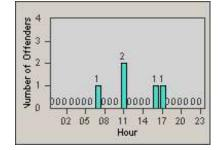
00000000

2

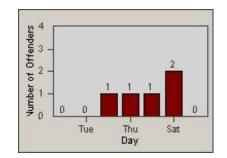








LANE 2





Number of Offenders

ñ.

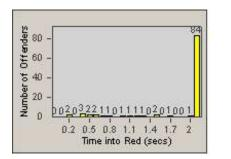
p o

Redflex Redlight Offender Statistics

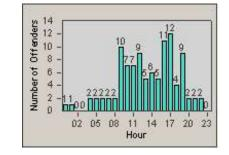
CONTRACT: VST-VWEM-01 Intersection of Vista Way and Emerald Drive Vista LOCATION: DATE FROM: DATE TO:

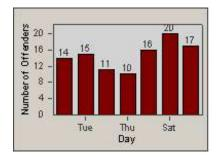
31/Jul/2006



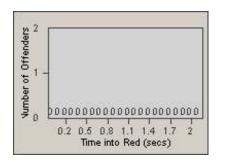


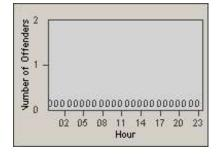
1/Jul/2006

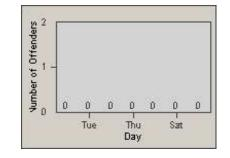














Redflex Redlight Offender Statistics

CONTRACT:VistaLOCATION:VST-VWEM-01 Intersection of Vista Way and Emerald DriveDATE FROM:1/Jul/2006DATE TO:31/Jul/2006



